What does iThera do?



 Development and marketing of biomedical imaging systems for clinical and preclinical research based on the photoacoustic effect



MSOT inVision for whole-body mouse imaging

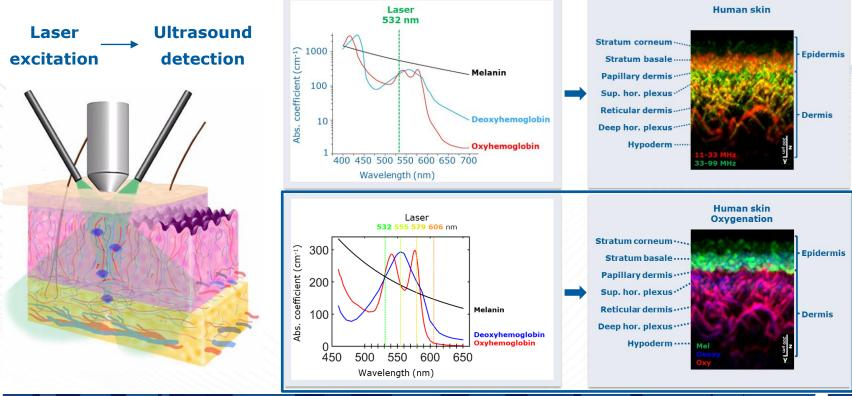


MSOT Acuity for clinical imaging



What does iThera do with the laser?

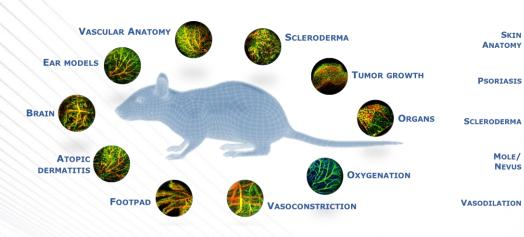




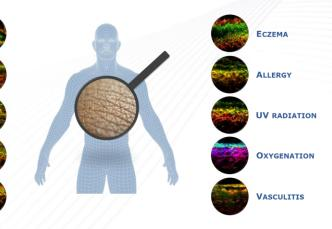
What can RSOM be used for?



pre-clinical applications



clinical applications



ANATOMY

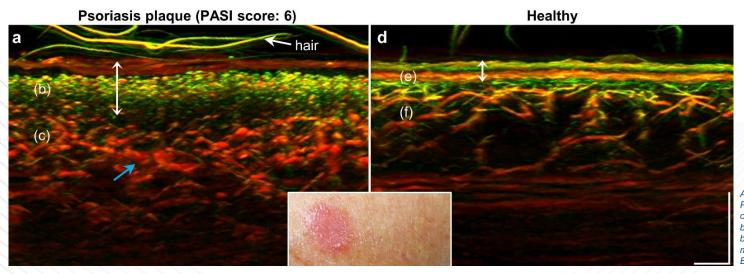
PSORIASIS

Mole/

NEVUS

Disease biomarkers in psoriasis





Aguirre J et al., Precision assessment of label-free psoriasis biomarkers with ultrabroadband optoacoustic mesoscopy. Nat Biomed Eng. 2017: 1:0068.

- Healthy and psoriatic human skin was imaged
- Several skin features were visualized, including epidermal thickening (acanthosis), enlarged capillary loops, distorted dermal vasculature with increased blood volume

PARTICIPATE IN AN IMAGING REVOLUTION.

Introducing MSOT, the next generation in molecular imaging.